

 TO: Pablo Arroyave, Chief Operating Officer
FROM: Raymond Tarka, Director of Finance Darlene Neves, Accounting Supervisor
SUBJECT: FY25 O&M Budget to Actual Report Through March 31,2024
DATES: 05.13.24 FAC and 05.16.24 BOD

2023 Water Year (FY 3/1/23-2/29/24 attachment 1

Self-Funding actual expenses (paid and pending) for SLDMWA Routine O&M through March 31, 2024 are over budget by \$143,829. This unfavorable variance is the result of timing of expenditures for O&M expenses in most cost pools, which resulted in an over budget amount of \$424,193. Staff has determined that the overage will reverse as the fiscal year progresses. Favorable variances totaling \$282,386 are offsetting these overages to arrive at the net amount.

Outstanding

2022 Water Year (FY 3/1/22-2/28/23)

Staff mailed draft contractor records for the WY22 Final Accounting to all contractors on Monday, September 25, 2023. Contractors have responded with any reconciling differences.

Intertie O&M Cost Recovery

WY12 to WY20 Intertie True-Up: outstanding, no cost recovery. Refunds were sent out in November, 2021.

Audited Financial Statements FY2023

FY2023 Audit is underway and staff is working to provide the auditors with all necessary information for a timely audit.

2024 Water Year (FY 3/1/24-2/28/25)

On Friday, April 24, 2024, Reclamation increased the SOD Ag allocation from 35% to 40%. On Monday, April 27, the Authority issued Revised O&M Water Rates for WY24 based on this allocation increase. These rates were previously approved by the Board of Directors in the February 8, 2024 meeting, in anticipation of such a revision by Reclamation. The revised rates are effective retroactively to March 1, 2024. Water users will have the benefit of applying the rates and the retroactive adjustments to their next advance payment form for water deliveries.



ANNUAL R, O&M BUDGET BY COST POOLS MARCH 1, 2024 - FEBRUARY 28, 2025

							 O'NE	ILL (D&M			
	Total		UPPER	Intertie	Volta Wells	LWR/POOL	DIRECT		STORAGE	S	L DRA	N
DMC	\$ 7,309,5	6\$	4,410,586			\$ 2,898,970						
JPP S	\$ 3,857,9	4 \$	5,489,363									
ww s	\$ 115,73	3 \$	86,800			\$ 28,934						
Intertie O&M	\$ 437,89	9		\$ 270,805								
DCI DWR Conveyance	\$ 3,256,0	50		\$ 3,256,050								
Volta Wells	\$ 26,9	6			\$ 69,935							
Mendota Pool	\$ 222,93	6				\$ 195,462						
O'Neill	\$ 2,859,72	3					\$ 2,859,723	\$	-			
SL Drain	\$ 160,63	0								\$;	245,213
	\$ 18,247,43	57 \$	9,986,749	\$ 3,526,855	\$ 69,935	\$ 3,123,366	\$ 2,859,723	\$		- \$;	245,213
O&M	\$ 14,991,38	37										
DCI DWR Conveyance	\$ 3,256,0	50										

R, O&M BUDGET BY COST POOLS THROUGH: MARCH 31, 2024

8.33%

							O'NEILL O&M						
	Total	UPPER	Intertie	١	/olta Wells	LWR		DIRECT		STORAGE	SL	DRAIN	
DMC	\$ 609,130	\$ 367,549				\$ 241,581							
JPP	\$ 321,496	\$ 321,496											
ww	\$ 9,644	\$ 7,233				\$ 2,411							
Intertie O&M	\$ 36,492		\$ 36,492										
DCI DWR Conveyance	\$ 271,338		\$ 271,338										
Volta Wells	\$ 2,246			\$	2,246								
Mendota Pool	\$ 18,578					\$ 18,578							
O'Neill	\$ 238,310						\$	185,882	\$	52,428			
SL Drain	\$ 13,386										\$		13,386
-	\$ 1,520,620	\$ 696,278	\$ 307,829	\$	2,246	\$ 262,570	\$	185,882	\$	52,428	\$		13,386

R, O&M Actual COSTS BY COST POOLS THROUGH: MARCH 31, 2024

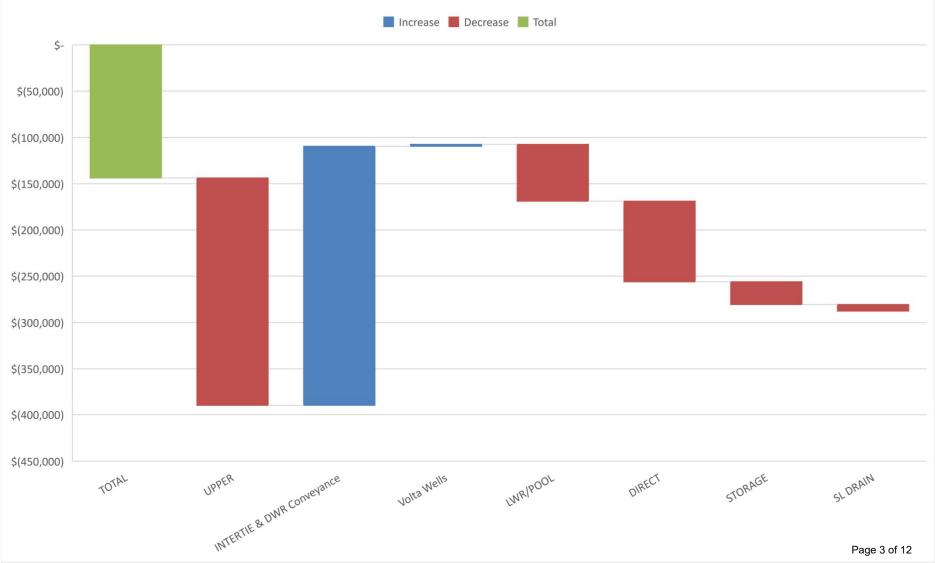
	 	 <u></u>				 O'NEILL O&M			_	
	Total	UPPER	Intertie	Volta Wells	LWR	DIRECT		STORAGE	SL DI	RAIN
DMC	\$ 778,135	\$ 469,527			\$ 308,608					
JPP	\$ 472,876	\$ 472,876								
ww	\$ -	\$ -			\$ -					
Intertie O&M	\$ 27,465		\$ 27,465							
DCI DWR Conveyance	\$ -									
Volta Wells	\$ 234			\$ 234						
Mendota Pool	\$ 15,217				\$ 15,217					
O'Neill	\$ 350,008				,	\$ 273,006	\$	77,002		
SL Drain	\$ 20,514							,	\$	20,514
-	\$ 1,664,449	\$ 942,403	\$ 27,465	\$ 234	\$ 323,825	\$ 273,006	\$	77,002	\$	20,514

R, O&M BUDGET vs Actual COSTS THROUGH: MARCH 31, 2024

									O'NE	LL (D&M		
	TOTAL		UPPER	IN	NTERTIE & DWR Convevance	Volta Wells	LWR/POOL		DIRECT		STORAGE	9	
R, O&M Budget	\$ 1.520.620	\$	696,278	\$	307,829	\$ 2,246	\$ 262,570	\$	185,882	\$	52.428	\$	13,386
R, O&M Actual	1,664,449	\$	942.403	ŝ	27.465	234	323.825	ŝ	273.006	ŝ	77.002	\$	20,514
Difference	(143,829)	\$	(246,124)	\$	280,364	\$ 2,012	\$ (61,255)	\$	(87,124)		(24,574)	\$	(7,128)
	over <u>-9.458595%</u>	OVE	OVER		UNDER	UNDER	OVER		OVER		^{over} Pa	ge 2	of 12

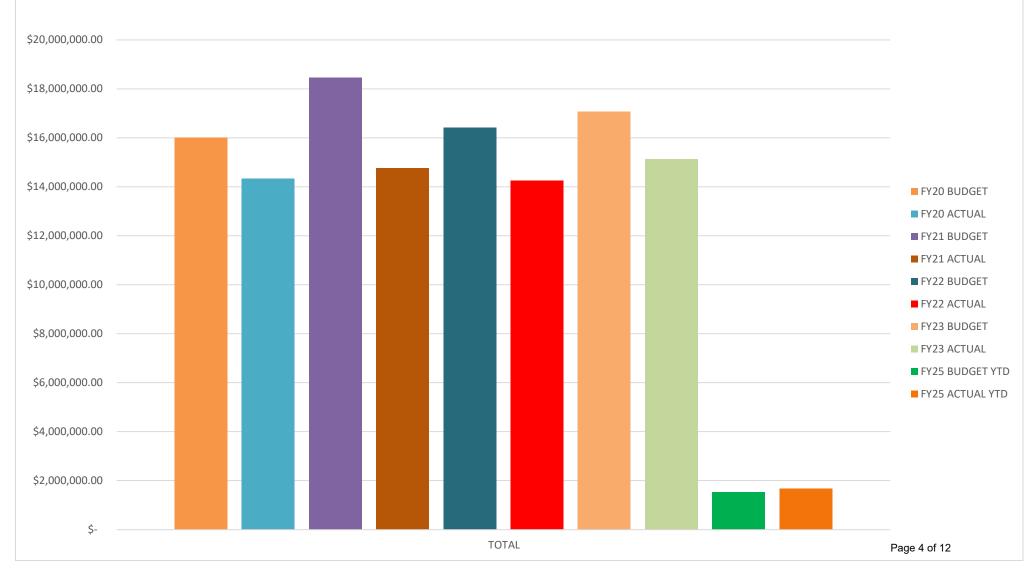


San Luis & Delta Mendota Water Authority FY25 Budget to Actual Report through March 31, 2024 BUDGET VARIANCES FAC 05/13/2024 BOD 05/16/2024

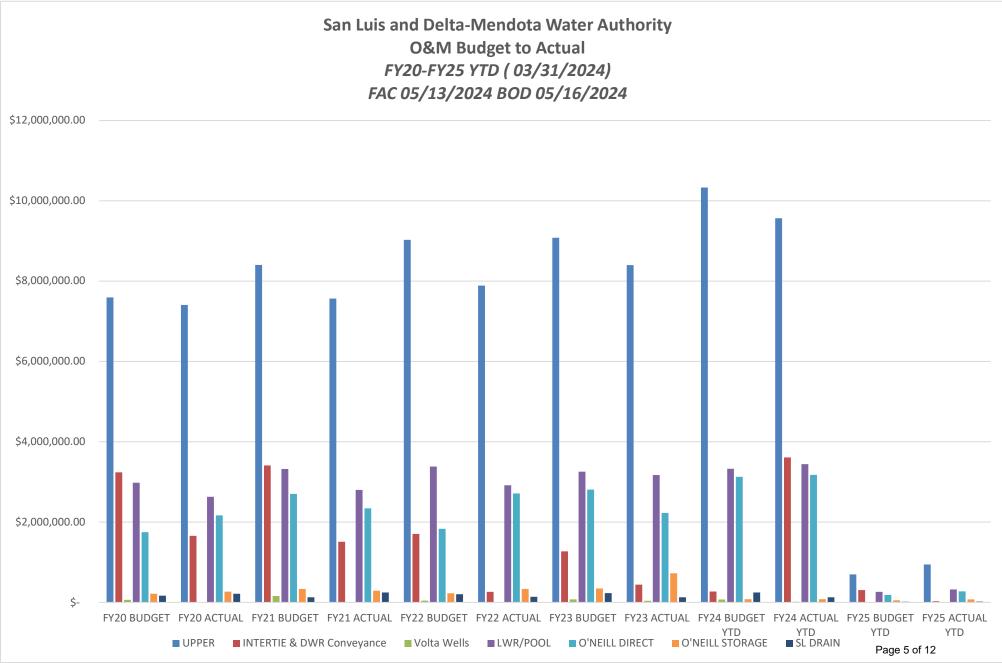




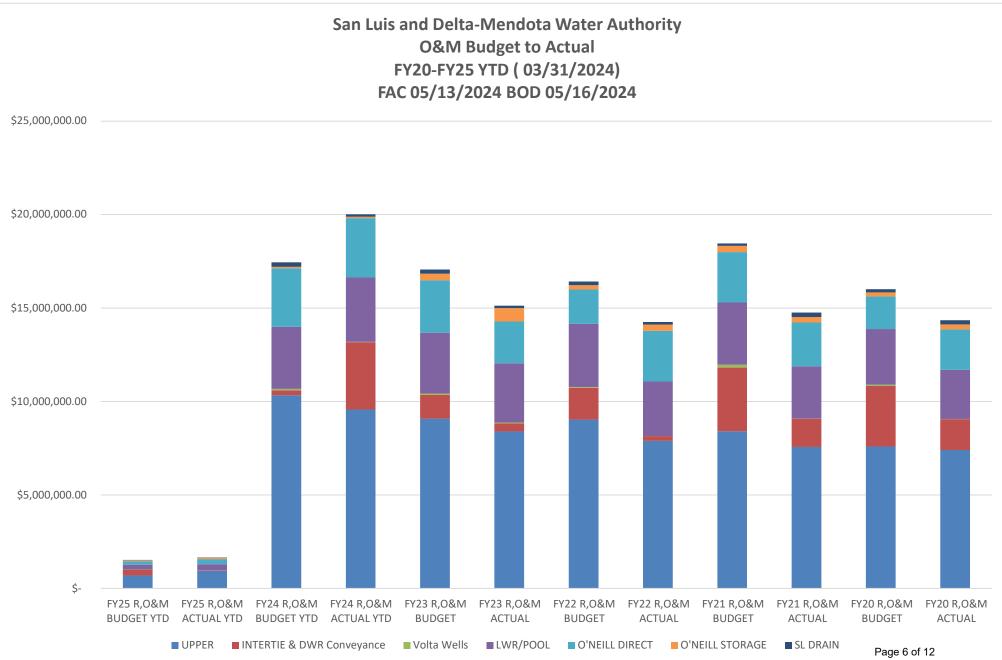
San Luis and Delta-Mendota Water Authority HISTORICAL O&M BUDGET TO ACTUAL TOTAL FY20-FY25 YTD (03/31/2024) FAC 05/13/2024 BOD 05/16/2024











San Luis & Delta-Mendota Water Authority DMC without CIP / E O&M Budget to Actual Paid/Pending Comparison Summary March 1, 2024 through March 31, 2024 FAC 5/13/24 & BOD 5/16/24

	FY Budget 3/1/24 - 2/28/25		Actual To Date Paid/Pending	% of Budget	Notes	Budget Amount Remaining
Operate & Maintain DMC S/F 02	5,156,042		509,546	9.88%		4,646,496
Operate & Maintain Wasteways S/F 04	77,627		-	0.00%		77,627
Mendota Pool S/F 05	143,119		13,860	 9.68%		129,259
Operate & Maintain JPP S/F 11	2,540,766		306,555	12.07%		2,234,211
Intertie Maintenance S/F 12	304,721	Α	16,760	5.50%		287,961
Volta Wells Pumping S/F 13	19,029		146	0.77%		18,883
Operate & Maintain O'Neill S/F 19	1,882,618		216,665	11.51%		1,665,953
Maintain Tracy Fish Facility USBR 30	330,872		14,459	4.37%		316,413
Operate & Maintain San Luis Drain S/F 41	107,612		12,681	11.78%		94,931
Maintain Delta Cross Channel USBR 44	9,338		-	0.00%		9,338
Safety Equipment Training 50	208,857		904	0.43%		207,953
IT Expense 51	551,929		102,202	18.52%		449,727
Warehousing 52	180,875		14,045	7.76%		166,830
SCADA 53	102,243		14,045	13.74%		88,198
Tracy Field Office Expense 54	339,510		116,227	34.23%		223,283
Direct Administrative/General Expense 56	1,327,915		139,285	10.49%		1,188,630
Indirect O & M LBAO Admin. 58	2,221,631		217,404	9.79%		2,004,227
TOTAL	15,504,704		1,694,784	10.93%		13,809,920
Total from Self-Funding - page 2 Total from USBR - page 3 Total from Special Projects - page 4 Totals	14,991,387 513,317 - 15,504,704	· •	1,664,449 18,476 11,859 1,694,784	11.10% 3.60%		13,326,938 494,840 (11,859) 13,809,919
	YTD %		100.00%			

A. Does NOT include DWR Wheeling

San Luis & Delta-Mendota Water Authority Self-Funding Portion of DMC Budget to Actual Paid/Pending Comparison Summary

March 1, 2024 through March 31, 2024

FAC 5/13/24 & BOD 5/16/24

	FY Budget 3/1/24 - 2/28/25		Actual To Date Paid/Pending	% of Budget	Budget Amount Remaining
Operate & Maintain DMC 02	5,156,042		509,546	9.88%	4,646,496
Operate & Maintain Wasteways 04	77,627		-	0.00%	77,627
Mendota Pool 05	143,119		13,860	9.68%	129,259
Operate & Maintain JPP 11	2,540,766		306,555	12.07%	2,234,211
Intertie Maintenance 12	304,721	Α	16,760	5.50%	287,961
Volta Wells Pumping 13	19,029		146	0.77%	18,883
Operate & Maintain O'Neill 19	1,882,618		216,665	11.51%	1,665,953
Operate & Maintain San Luis Drain 41	107,612		12,681	11.78%	94,931
Total Direct O & M	10,231,534		1,076,213	10.52%	9,155,321
Safety Equipment Training 50	201,528		880	0.44%	200,648
IT Expense 51	532,561		99,516	18.69%	 433,045
Warehousing 52	174,528		13,676	7.84%	 160,852
SCADA 53	98,655		13,676	13.86%	84,979
Tracy Field Office Expense 54	327,596		113,173	34.55%	 214,423
Direct Administrative/General Expense 56	1,281,316		135,625	10.58%	 1,145,691
Indirect O & M LBAO Admin. 58	2,143,670		211,690	9.88%	1,931,979
Total Indirect Allocated to O & M	4,759,853		588,236	 12.36%	4,171,617
Total SLDMWA O&M	14,991,387		1,664,449	11.10%	13,326,938

A. Does NOT include DWR Wheeling

San Luis & Delta-Mendota Water Authority USBR Service Agreement portion of DMC Budget to Actual Paid/Pending Comparison Summary

March 1, 2024 through March 31, 2024

FAC 5/13/24 & BOD 5/16/24

	FY Budget 3/1/24 - 2/28/25	Actual To Date Paid/Pending	% of Budget	Budget Amount Remaining
Maintain Tracy Fish Facility 30	330,872	 14,459	4.37%	 316,413
Maintain Delta Cross Channel 44	9,338	 -	 0.00%	 9,338
Total Direct USBR Facilities	340,210	14,459	4.25%	325,751
Safety Equipment Training 50	7,329	 6	0.08%	7,323
IT Expense 51	19,368	680	3.51%	18,689
Warehousing 52	6,347	93	1.47%	6,254
SCADA 53	3,588	93	2.60%	3,494
Tracy Field Office Expense 54	11,914	773	6.49%	11,141
Direct Administrative/General Expense 56	46,599	926	1.99%	45,673
Indirect O & M LBAO Admin. 58	77,961	1,446	1.85%	76,515
Total Indirect Allocated USBR Facilities	173,106	4,017	2.32%	169,089
TOTAL USBR FACILITIES	513,317	18,476	3.60%	494,840

San Luis & Delta-Mendota Water Authority DMC Indirect Cost Allocated to Special Projects

March 1, 2024 through March 31, 2024

FAC 5/13/24 & BOD 5/16/24

Safety Equipment Training50IT Expense51Warehousing52SCADA53Tracy Field Office Expense54		 Allocated To Date 18 2,006 276 276 2,281		
Direct Administrative/General Expense56Indirect O & M LBAO Admin.58Total Indirect Allocated to SPECIAL PROJECTS	-	 2,734 4,268 11,859	 -	
TOTAL INDIRECT ALLOCATED TO SPECIAL	PROJECTS	11,859		

San Luis & Delta-Mendota Water Authority DMC WITH CIP / E O & M Budget to Actual Paid/Pending Comparison Summary March 1, 2024 through March 31, 2024 FAC 5/13/24 & BOD 5/16/24

	FY Budget 3/1/24 - 2/28/25		Actual To Date Paid/Pending	% of Budget	Notes	Budget Amount Remaining
Capital Improvement Projects CIP 25	20,702,935		2,000,000	9.66%		18,702,935
Extra Ordinary O&M EO&M 26			266,764	1.71%		15,304,568
Operate & Maintain DMC S/F 02			509,546	9.88%		4,646,496
Mendota Pool S/F 05	143,119		13,860	9.68%		129,259
Operate & Maintain JPP S/F 11			306,555	12.07%		2,234,211
Intertie Maintenance S/F 12	304,721	Α	16,760	5.50%		287,961
Volta Wells Pumping S/F 13	19,029		146	0.77%		18,883
Operate & Maintain O'Neill S/F 19			216,665	11.51%		1,665,953
Maintain Tracy Fish Facility USBR 30			14,459	4.37%		316,413
Operate & Maintain San Luis Drain S/F 41			12,681	11.78%		94,931
Maintain Delta Cross Channel USBR 44			-	0.00%		9,338
Safety Equipment Training 50			955	0.32%		294,193
IT Expense 51			107,938	13.84%		672,027
Warehousing 52			14,833	5.80%		240,773
SCADA 53			14,833	10.27%		129,652
Tracy Field Office Expense 54			122,750	25.58%		357,031
Direct Administrative/General Expense 56			147,103	7.84%		1,729,454
Indirect O & M LBAO Admin. 58	3,139,521		229,606	 7.31%		2,909,915
TOTAL	53,817,076		3,995,454	7.42%		49,821,622
				11.100/		
Total from Self-Funding - page 2 Total from USBR - page 3 Total from Consider page 4	14,991,387 513,317		1,664,449 18,476	11.10% 3.60%		13,326,938 494,840 (11,850)
Total from Special Projects - page 4 Total from EO&M	38,312,372		11,859 2,300,670	6.01%		(11,859) 36,011,703
Totals	53,817,076		3,995,454			49,821,622
	YTD %		100.00%			

A Does <u>NOT</u> include DWR Wheeling

San Luis & Delta-Mendota Water Authority DMC WITH CIP / E O & M With Indirect Allocated Budget to Actual Paid/Pending Comparison Summary March 1, 2024 through March 31, 2024 FAC 5/13/24 & BOD 5/16/24

	Actual Paid/Pending Expense	% Direct Labor to	Allocated Indirect Based	Total Expense
		Total Labor	on Direct Labor %	Direct & Indirect
Operate & Maintain DMC S/F 02	509,546	42.10%	268,589	778,135 *
Mendota Pool S/F 05	13,860	0.21%	1,356	15,216 *
Operate & Maintain Jones Pumping Pl S/F 11	306,555	26.07%	166,321	472,876 *
Intertie Maintenance S/F 12	16,760	1.68%	-	27,466 *
Volta Wells Pumping S/F 13	146	0.01%		234 *
Operate & Maintain O'Neill S/F 19	216,665	20.90%	133,343	350,008 *
Maintain Tracy Fish Facility USBR 30	14,459	0.63%	4,017	18,476
Operate & Maintain San Luis Drain S/F 41	12,681	1.23%	7,833	20,514 *
CIP 25	2,000,000	0.00%	-	2,000,000
EO&M & Scada Project 26	266,764	5.31%	33,906	300,670
SPECIAL PROJECTS XX		1.86%		11,859
			638,018	3,995,454
		100.00%		
Safety Equipment Training 50	955			
IT Expense 51	107,938			
Warehousing 52	14,833			
Scada 53	14,833			
Tracy Field Office Expense 54	122,750			
Direct Administrative/General Expense 56 Indirect 0 & M LBAO Admin. 58	147,103			(2,300,670) less CIP&EO&M
	229,606	620 010		(18,476) less USBR Facilities (11,859) less Special Projects
Total Indirect to be Allocated		638,018		(11,009) less special projects
TOTAL	3,995,454 includes intertie DWR conveyance			1,664,449 *SLDMWA O&M Costs

3,995,454 w/o intertie DWR conveyance